# OWNTHECITY

All New CITYRAY









# STRIKING URBAN STARBURST GRILLE

A signature element of Cityray's bold design, the starburst grille creates an unmistakable presence. Intricately carved with geometric precision, it blends elegance with modern sophistication.











The dual-tone design, featuring a sleek black roof, adds a bold contrast that enhances Cityray's athletic and modern presence on the road.




### DYNAMIC LIGHT AND SHADOW BODY LINE

Sculpted to interact with the city's ever-changing light, Cityray's bold body lines create a sense of movement even at a standstill.




# STUNNING SKYLINE PANORAMIC SUNROOF

A 1.12-meter panoramic sunroof invites natural light into the cabin, creating an open and airy driving experience.



## PERSONALIZED COMFORT SEATS

Electric, memory, and ventilated seats provide customized comfort, adapting effortlessly to your needs for a truly tailored driving experience.








FOLDING SEATS WITH SPACIOUS CARGO SPACE



10.25" HI-DEFINITION TFT CLUSTER



FOUR-DOOR
ONE-TOUCH POWER WINDOWS



DUAL LAYER STORAGE SPACE

### SEAMLESS CONTROL, SMARTER DRIVING

Cityray puts intelligence at your fingertips, transforming every drive into a smooth, intuitive experience. With advanced technology and innovative features, you're always in command, navigating city streets with precision, confidence, and ease.



### 13.2 INCH 2K DISPLAY

The 13.2-inch 2K high-resolution display transforms the way you interact with your vehicle, offering a clearer, smarter, and more intuitive driving experience.

Designed for city life, the anti-glare technology ensures excellent visibility under bright sunlight, while the high-definition touchscreen puts navigation, entertainment, and vehicle controls at your fingertips, so you can focus on the road without distractions.

- Crystal-clear display for effortless readability in all lighting conditions
- Touch-responsive controls for seamless access to essential functions
- Minimal reflection to enhance clarity, keeping your focus on the drive

With a screen built for convenience and control, Cityray ensures a stress-free, connected urban driving experience.



MULTIFUNCTIONAL CONSOLE

Stay powered up with 15W wireless charging and three data/power ports.



SEAMLESS CONNECTIVITY

Apple CarPlay and AUTO DO provide intuitive smartphone integration.




### **ALL-AROUND AIRBAGS**

Equipped with six airbags and the largest coverage area in its class, Cityray provides comprehensive protection for every passenger.



# BMA 2.0 MATURE PLATFORM WITH MULTI-LINK REAR SUSPENSION

Built on a proven and advanced platform, Cityray's independent rear suspension enhances stability and comfort in different road conditions.



### HIGH-STRENGTH STEEL DESIGN

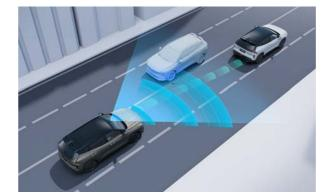
Engineered with %68.3 high-strength steel and %16 heat-formed steel, Cityray's frame offers maximum durability and impact resistance.

### **BORON STEEL DOOR RING**

A one-piece, heat-formed boron steel door ring with 1500 MPa strength provides exceptional structural integrity, reinforcing passenger safety with industry-leading protection.

### INTELLIGENT SAFETY AT YOUR COMMAND Navigate city streets with absolute confidence. Cityray's advanced driving assist functions anticipate risks, react instantly, and ensure you stay in control, no matter the urban challenge. FCW - FORWARD COLLISION WARNING Traffic can be unpredictable, but Cityray keeps you one step ahead. FCW constantly monitors the road ahead, warning you of potential collisions so you can react in time. AEB-P - AUTONOMOUS EMERGENCY BRAKING PEDESTRIAN Designed for unpredictable city environments, AEB-P detects pedestrians and vehicles ahead, applying the brakes automatically to prevent collisions, because urban driving should be as effortless as it is safe. EBA - ELECTRONIC BRAKE ASSIST In moments when sudden braking is required, EBA enhances stopping power to shorten braking distances, ensuring maximum safety in busy urban settings. ELKA - EMERGENCY LANE KEEP ASSIST From narrow streets to fast-moving highways, ELKA actively keeps you centered in your lane, preventing unintentional drifting and ensuring a confident, controlled drive.





Lane Keep Assistance (LKA)
Lane Departure Warning (LDW)
Lane Departure Prevention (LDP)

LKA=LDW+LDP



**SMART TAILGATE**Designed for effortless convenience, the hands-free tailgate opens with a simple motion, making loading and unloading seamless in any urban setting.



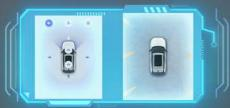
ADAPTIVE CRUISE CONTROL

Automatically adjusts speed to maintain a safe following distance, ensuring stress-free driving in city traffic & smooth cruising on open roads.

### L2 INTELLIGENT DRIVING ASSISTANCE SYSTEM

5-HIGH DEFINITION CAMERAS See clearly + 6 RADARS Accurate detection > DRIVER ASSISTANCE Full focus

1 x 200W monocular camera + 4 surround view cameras + 4 Rear ultrasonic radars + 120 m Monocular Camera Surveillance System + 2 rear corner radars





**AVM** Around View Monitor

A panoramic imaging system provides a 360° perspective, allowing effortless parking and seamless navigation through tight city spaces.

#### CAN TURN

ICC Intelligent Cruise Control ELKA Emergency Lane-Keeping **BSD** Blind Spot Detection

### CAN OBSERVE

**540°** View Camera for complete situational

### **CAN BRAKE**

FCW Forward Collision Warning **AEB** City Pre-Collision Braking

**AEB-P** Pedestrian Protection RCTA Rear Cross Traffic Alert

### CAN BLINK

automatically for clearer night driving without glare.

### CAN QUEUE

ACC Adaptive Cruise Control TJA Traffic Jam Assist LDP Lane Departure Prevention



### POWER COMBINATION

The 1.5TD engine and 7DCT transmission deliver 128 kW of power and 290 Nm of torque, balancing efficiency and strength for smooth, responsive urban driving.

### **FUEL EFFICIENCY**

Engineered for maximum efficiency, Cityray features 13 refined fuel-saving technologies and a transmission lifespan of 350,000 km.



### **SPECIFICATIONS**

	G <b>C</b>	GK	GF		
DIMENSIONS					
Overall Length (mm)		4510			
Overall Width (mm)		1865			
Overall Height (mm)		1650			
Wheelbase (mm)		2701			
Minimum Ground Clearance (mm)		200			
Fuel Tank Capacity (L)		51			
Trunk Volume (L)		571			
PERFORMANCE					
Engine	1.5TD, 4-cylinder, in-line				
Transmission		7 DCT			
Max. Power (hp/rpm)	172/5500				
Max. Power (kW/rpm)	128/5500				
Max. Torque (N·m/rpm)	290/2000-3500				
Driveline		FWD			
0-100km/h Acceleration (s)		7.9			
Driving Modes		Economy/Sport/Comfort/Intelligent			
EXTERIORS					
Automatic On/Off LED Headlights	•	•	•		
Automatic Approach & Departure Lighting	•	•	•		
LED Daytime Running Lights/Taillights/Turning Signals	•	•	•		
LED Rear High Mounted Stop Light	•	•	•		
Roof Rail	•	•	•		
Power Parnoramic Sunroof	_	•	•		
Power Liftgate	_	_	•		
Dual-Tone Body Color	_	_	0		
Dual Side Quad Exhaust Pipes	_	•	•		
Wheel Rims	225/55 R18	225/55 R18	235/45 R19		
INTERIORS					
72-Color Ambient Light	_	_	•		
Fabric with Artificial Leather Seats	•	_			
PVC Leather Seats	-	•	•		
Driver Seat Adjustable	6-way Manual	6-way Manual	6-way Manual		
Front Passenger Seat Adjustable	4-way Manual	4-way Manual	4-way Manual		
Front Seats Ventilation		_	•		
Driver Seat with Memory	-	_	•		
60/40 Foldable Rear Seats	•	•	•		
Rear Center Armrest with Cupholders	-	•	•		
ISO-FIX Connectors	•	•	•		

### **SPECIFICATIONS**

	GC	GK	GF
INFOTAINMENT			
Instrument Cluster LCD Display	10.2-Inch		
HD Central Display	10.2-Inch		
Audio System	4 Speakers	6 Speakers	8 Speakers
Ports	2 Type-C, 1 Type-A	2 Type-C, 1 Type-A	2 Type C, 1 Type-A
Front Row 12V Power Outlets	•	•	•
Bluetooth Audio	•	•	•
Apple CarPlay®	•	•	•
AutoDo	•	•	•
Wireless Charging	-	_	•
ADAS			
Adaptive Cruise Control (ACC)	CC	•	•
Automatic Emergency Braking (AEB)	_	•	•
Lane Departure Warning (LDW)	_	•	•
Lane Keeping Assist (LKA)	_	•	•
Emergency Lane Keeping Assist (ELKA)	_	•	•
Highway Assist (HWA)	_	•	•
Intelligent High Beam Control (IHBC)	_	•	•
Lane Change Warning (LCW)		•	•
Door Open Warning (DOW)	_	•	•
Blind Side Detection (BSD)		•	•
Collision Mitigation Support Rear (CMSR)	_	•	•
Rear Cross Traffic Alert (RCTA)	_	•	•
SAFETY			
ABS/EBD/BA	•	•	•
Traction Control System (TCS)	•	•	•
Electronic Stability Program (ESP®)	•	•	•
Hill-start Assist Control (HAC)	•	•	•
Hill Descent Control (HDC)	•	•	•
Tire Pressure Monitoring System (TPMS)	•	•	•
Airbags	2	6	6
Camera	Rear	540°	540°
COMFORT & CONVENIENCE			
One-touch Electric Front and Rear Windows (Anti-Pinch)	•	•	•
Keyless Entry	•	•	•
Push Button Start	•	•	•
Auto A/C (with Rear Vent)	•	•	•
Electronic Parking Brake (EPB)	•	•	•
AutoHold	•	•	•

















